Articulated Boom Lifts AS 1418.10

Genie® Z®-45 FE

Specifications

Models	Z-45 FE	
Measurements	US	Metric
Working height max.(1)	51 ft 8 in	15.92 m
Platform height max.	45 ft 8 in	13.92 m
Horizontal reach max.	22 ft 9 in	6.94 m
Up and over clearance max.	24 ft 7 in	7.50 m
Platform length	2ft 6in	0.76 m
B Platform width	6ft	1.83 m
• Height - stowed	7 ft 6 in	2.29 m
Length - stowed	20 ft 1 in	6.11 m
Width	7 ft 6 in	2.29 m
• Wheelbase	6ft 8in	2.03 m
G Ground clearance - center	1 ft 4 in	0.41 m

Productivity

1 Toudouvity				
Lift capacity max unrestricted	660 lb	300 kg		
Platform rotation	160°			
Jib length	5ft	1.52 m		
Vertical jib rotation	135°			
Turntable rotation	355°			
Turntable tailswing	1 ft 3 in	0.37 m		
Drive speed - stowed ⁽²⁾	4.5 mph	7.24 km/h		
Drive speed - raised	0.31 mph	0.50 km/h		
Gradeability - stowed ⁽²⁾	45 %			
Tilt sensor activation (front to back/side to side)	4.5°/4.5°			
Turning radius - inside/outside	7 ft 10 in/14 ft 1 in	2.40 m/4.30 m		
Tires	315/55 D20			

Power

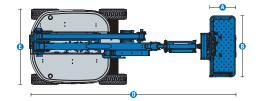
Drive system	34V 3-Phase AC	34V 3-Phase AC		
Battery Pack, FE	48V DC (8×6V),	48V DC (8×6V), 370Ah, AGM		
AC generator, FE	Dies	Diesel		
Auxiliary power unit	12V	12V DC		
Hydraulic tank capacity	10.5 gal	40 L		
Fuel tank capacity	17 gal	64 L		

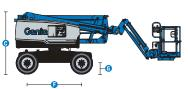
Weight(3) and Floor Loading(4)

Weight, FE	14,460 lb	6,559 kg
Tire contact pressure	70 psi	482 kPa
Occupied floor pressure (tires)	206 psf	9.88 kPa

Sound and Vibration Levels

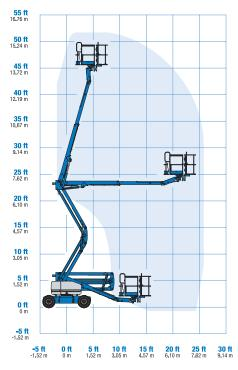
Sound Pressure level (ground workstation)	70 dBA (DC)/8	70 dBA (DC)/80 dBA (FE)		
Sound Pressure level (platform workstation)	70 dBA (DC)/7	70 dBA (DC)/76 dBA (FE)		
Vibrations	1.81 ft/s ²	0.55 m/s ²		





(1) The metric equivalent of working height adds 2m to platform height. The imperial equivalent adds 6ft to

Range of motion Z-45 FE





⁽¹⁾ The Heithe equivalent of working height adds 21th to platform height. The imperial equivalent adds of to platform height.
(2) Gradeability applies to driving on slopes and may vary depending on options and machine configurations. See operator's manual for details regarding slope ratings.
(3) Weight refers to standard configuration and may vary depending on options and/or country standards.
(4) Floor loading information is approximate and may vary depending on options and machine configurations. It should be used only with adequate safety factors.

Articulated Boom Lifts AS 1418.10

Genie® Z®-45 FE

SKU: Standard Model

• **Z45FE000000000:** Z-45 FE Hybrid, 4WD

* Build to Order

0p	tion availability	S	S+	Bt0
	24.8 hp, 18.5 kW, Kubota D1105, Diesel, T4i/T4f, Stage IIIA/V, CN III	V	V	V
ē	AGM Maintenance-free batteries	V	V	V
Power	Battery Isolation Kit		0	0
P			0	0
		V	V	V
	6ft/1.83m dual-entry platform with side swing gate	V	V	V
	Thumb rocker steering	V	V	V
	240 Volt Power To Platform Kit		0	0
	Half Mesh Aluminium 6FT BI-ENTRY Platform Kit			0
	Harness Container Double		0	0
	Harness Container Single Kit		0	0
	Harness Fall Arrest Lanyard		0	0
	LED Flashing Beacon		0	0
	Operator Protective Structure		0	0
	Platform Worklights		0	0
Ľ.	White Noise Alarm Kit		0	0
Platform	5ft/1.52m Jib	<i>V</i>	V	
la	AC Power cord to platform Base and Platform Control Box Cover Kit	V	V	
-		<i>V</i>	V	
	Drive enable system Horn	<i>V</i>	V	
	LCD display	<i>V</i>	V	
	Lift Guard Contact Alarm	~	1	
	Lift Tools Work Tray	~	V	
	Platform level cutout	~	V	
	Platform load sense system	V	V	
	Proportional controls	V	V	V
	Self-leveling platform	V	V	V
	Travel alarm package: flashing beacons, descent, travel and tilt alarms	V	V	V
	Telematics-Ready	V	V	· /
	Lift Connect Telematics		0	0
	Lift Connect with Access Manager upgrade		0	0
	Rough terrain, foam-filled, non-marking tyres	V	V	V
	Fall arrest bar 6FT		0	0
	Drive lights		0	0
<u>Si</u>	2 wheel steering	V	V	V
Shassis	Active oscillating axle	~	V	V
Ö	Chassis tilt drive function cut-out	~	V	V
	Dual parallelogram lift linkage	V	V	
	Electric brake release	V	V	
	Hour meter	V	V	
-	On-board diagnostic system	<i>V</i>	V	
	Sealed AC electric drive motors	<i>V</i>	V	
	Tech Pro Link connector	V	V	

■S Standard
■S+ Standard +
■Bt0 Build to Order

✓ Standard Features
O Options







Indoor & Outdoor Boom

door Rugged Terrainability

660lb/300kg Capacity Jib



Genie Genuine Accessories(1)

- Lift Tools Productivity Tools
- Lift Connect Telematics
- Tech Pro Link Handheld Device

(1) More accessories available from Genie Genuine Parts.

Product specifications are subject to change without notice or obligation. Photographs and/or drawings herein are for illustrative purposes only. Refer to the appropriate Operator's Manual for instructions on proper equipment use. Failure to follow instructions in the Operator's Manual may result in serious injury or death. The only warranty applicable to our equipment is the standard written warranty applicable to the particular product and sale and we make no other warranty, express or implied. Products and services listed may be trademarks, service marks or trade names of Terex Corporation and/or their subsidiaries in the USA and many other countries. Terex, Genie, Quality By Design, Xtra Capacity, Lift Power, Lift Guard, Lift Tools, Lift Connect and Tech Pro Link are registered trademarks of Terex Corporation or its subsidiaries.

05/23



